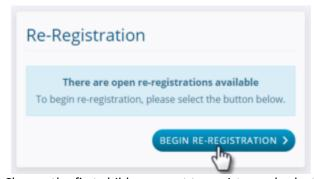


## How-To Register a Child if Currently/Previously Enrolled in an Childcare/SAC EmBe Program:

- 1. As a parent, go to MyProcare.com. Please note this is different than the Procare App.
- 2. Log in using the email address on file with EmBe.
- 3. Once you've logged in:
  - a) If registrations are available, you'll see an alert. Choose View.



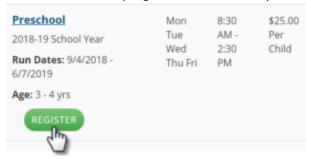
b) Choose Begin Re-registration.



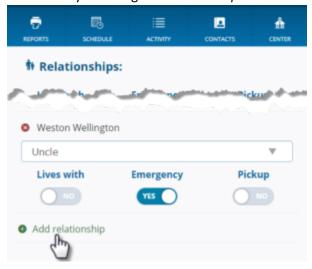
c) Choose the first child you want to register and select Next.



d) Select one or more programs for the child by choosing Register, then Next.



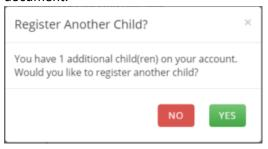
e) Confirm the emergency contacts and authorized pickup people for the child and add any new ones by choosing *Add relationship* or use the red X to remove one.



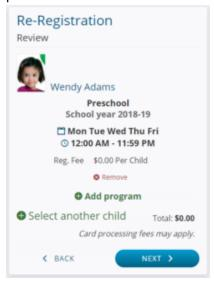
f) Scroll to answer any child-specific questions and choose *Next*. You will see the existing answers (if any) and may make changes as needed.



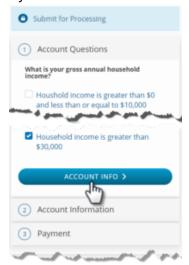
g) If there is more than one child in the family, you have the option to register another child at the same time. If the child has never been in an EmBe childcare/SAC program before, the enrollment process is different. Please see details at the end of this document.



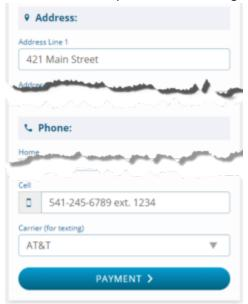
h) At the *Review* screen, you may add or remove programs or select another child, then press *Next*.



i) If there are any account-level questions, those will appear next, then choose *Account Info*.



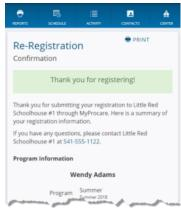
j) You will have the option to make changes to address or phone number.



k) If there is a fee for this program(s) choose *Payment*, enter the card information and select *Register & Pay*.



I) You will see a confirmation / thank you screen.



## How-To Register a Child if NEW to EmBe Childcare/SAC Program (e.g. sibling):

- 1. Fill out Inquiry Form <a href="https://www.pinwheel.us/register/index/em-be-childcare-school-age-care-inquiry-form?sid=fe94ebdc876641c2a0e1a5d50fcbdc7f">https://www.pinwheel.us/register/index/em-be-childcare-school-age-care-inquiry-form?sid=fe94ebdc876641c2a0e1a5d50fcbdc7f</a>
- 2. An EmBe team member will reach out to you via email with next steps including the full enrollment form.